


TECHNICAL DATA SHEET: LN2RFM600XL-RO

XL SIX ARM CANTILEVER FULL MOTION TV WALL MOUNT
















Features:

- Six arms give your TV unbeatable stability, smooth movement and a premium finish
- Long arms extend the screen further out from the wall, giving you easy access to cables
- Spirit level included for faster and more accurate installation
- NEO cushioned pads protect the TV from scratches and improve audio insulation
- Save space in your room and keep the TV away from children and pets
- Confidently mount your screen with a high 50kg maximum weight limit
- Suits 50" 85" TVs, compatible with 100x100 600x400 VESA sizes
- Includes fixings for solid walls, stud walls and the TV, for convenience
- High quality steel construction with independent testing by SGS
- Reassurance of a 5 year warranty as standard

Two sets of triple arms combine to deliver smooth movement and unbeatable stability. The ease of motion makes this mount ideal for media walls and any location where the screen will be regularly moved around. Gives you full control of the screen's position with turn adjustment (-/+65°) and tilt adjustment (-/+15°). The extended length arms bring the TV out further for more viewing options, then smoothly push back against the wall. Features concave shaped arms for additional strength and includes a spirit level for accurate installation. NEO cushioned pads protect the TV from scratches and provide insulation for improved audio. Compatible with VESA sizes 100x100 - 600x400mm.

Technical Specifications:								
Max Load		Distance from wall (Extended)	Swivel Range	Tilt Range	No of Articulation Points	Mounting Pattern	VESA Compatible	
50Kg/ 110lbs	110mm/ 2.9"	633mm/ 24.9"	±65°	±15°	4	Double Stud & Solid Wall	100x100 to 600x400	



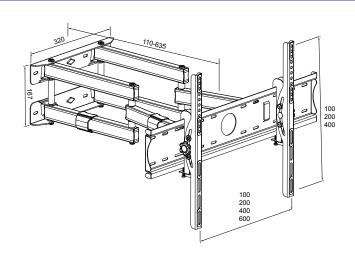
TECHNICAL DATA SHEET: LN2RFM600XL-RO

XL SIX ARM CANTILEVER FULL MOTION TV WALL MOUNT

Packed image



Line drawing



All dimensions are in mm

Packaging Information:

Product Number	Description	Product	Packaging	Outer Packaging			
	XL Six Arm	Туре	Barcode	Туре	Qty in Box	Barcode	
LN2RFM600XL-RO	Cantilever Full Motion TV Wall Mount	Colour Gift Box	5015056591896	Brown Outer with Label	2	05015056544496	

Weight & Dimensions:

Treasure a 2 miles of the contract of the cont										
Pi	Product Box			Outer Box						
Extended	Folded	Net Weight	Dimensions	Gross Weight		Dimensions	Gross Weight	Cubic		
66.8 x 43 x 63.3 cm	66.8 x 43 x 11 cm	6.95kg	24.5 x 84.5 x 7 cm	7.59kg	0.0145m ³	16 x 26.5 x 86.5 cm	15.5kg	0.0367m ³		
26.30" x 16.93" x 24.92"	26.30" x 16.93" x 4.33"	15.32lbs	9.65" x 33.27" x 2.76"	16.73lbs	0.5118ft ³	6.3" x 10.43" x 34.06"	34.17lbs	1.2952ft ³		